How to Make a Payment McDaniel College




Preferred payment method for students:

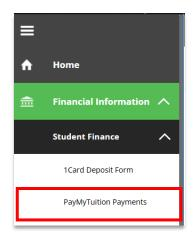
- McDaniel College has partnered with <u>PayMyTuition</u> for domestic and international tuition payments. With PayMyTuition, you can pay your tuition payments from any bank, in any country in any currency at better than bank exchange rates. PayMyTuition is fast, simple, and cost effective.
- The PayMyTuition solution is integrated into your self-service portal, enhancing your experience when making your payment or enrolling in a payment plan.

How to Make a Payment with PayMyTuition

• Log in to the MyMcDaniel Portal and choose the Self-Service button.



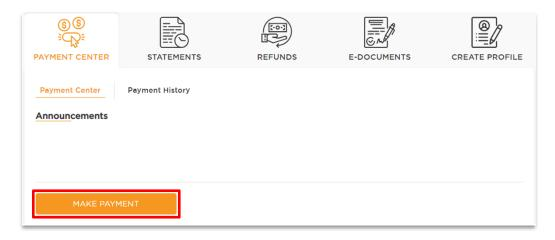
 Once you have accessed your Self Service, proceed to the Financial Information section within the sidebar panel and select the "PayMyTuition Payments" tab:



• Next, the "PayMyTuition" banner page will load and wait to be redirected to the PayMyTuition portal.



• Upon redirecting, select the **Make a Payment** button in the **PayMyTuition Payment Center** to initiate your transaction.



Note: International students will have the option to pay in US Dollars or in foreign currency.

Additional Information on PayMyTuition:

- Frequently Asked Questions
- PayMyTuition's Rate Guarantee for international payers

Questions for the McDaniel College team?

 Contact McDaniel College Bursar Office at <u>bursaroffice@mcdaniel.edu</u> or call 410-857-2209 to inquire about eligibility.

Need Assistance? The PayMyTuition student support team is happy to help.

- Call 1.855.663.6839 (toll-free) or through one of their <u>local country contact numbers</u>. You can also contact PayMyTuition Support at <u>support@paymytuition.com</u> or through their <u>support page</u>.
- No matter what time zone you are in, you will have a dedicated customer support team available to you through live chat, email, and phone to answer any of your questions and help you with your payment.